

# METALLIC EFFECTS

luxury stuccos for interiors



## **FULL FINISH METALLIC EFFECTS**

The **metallic effects system** allows you to create spectacular interior finishes. These products are at home in the most sophisticated modrn setting, as well as in more classical architecture styles.

The **metallic effects system** unlocks the creativity of designers and contractors to exprtess themselves freely, playing with lights and shadows, shine and gloss, colours and textures. These are only few examples of an endless list of possible combinations.





# The metallic effects system has three components

- application of the key-coat **rialto zip** by roller to promote adhesion.
- application of the basecoat rialto evolution, two coats by trowel and one by spatula
- application of rialto stucco oro/argento/bronzo/ ottone by spatula and final polishing by soft cloth.

#### Veiled metallic effects

In addition to the full finish effects show on the previous pages, the **metallic effects system** can produce a more subtle "veiled effect" by using contrasting colours of the **rialto evolution** undercoats.

This veiled effect gives a luminescent and delicate effect to walls and ceilings.



Caution. Due the method of application, tools and method of polishing colours may vary in depth and brightness.

These pictures only approximate the colour of real spatula work.





rialto zip application of one coat by roller

rialto evolution s-015 application of two coats by trowel and one by spatula

rialto stucco oro application by spatula and final polishing by soft cloth







rialto zip application of one coat by roller

rialto evolution s-311 application of two coats by trowel and one by spatula

rialto stucco argento
application by spatula and final polishing by soft cloth



rialto zip application of one coat by roller

rialto evolution s-146
application of two coats by trowel and one
by spatula

rialto stucco bronzo application by spatula and final polishing by soft cloth





rialto zip application of one coat by roller

rialto evolution s-035 application of two coats by trowel and one by spatula

rialto stucco ottone application by spatula and final polishing by soft cloth




rialto zip application of one coat by roller

rialto evolution s-286
application of two coats by trowel and one
by spatula

rialto stucco argento application by spatula and final polishing by soft cloth





by roller by spatula

application of two coats by trowel and one




application of one coat

rialto evolution s-211 application of two coats by trowel and one by spatula

application by spatula and final polishing by soft cloth

rialto stucco oro application by spatula and final polishing by soft cloth

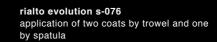




rialto stucco oro



rialto zip application of one coat by roller





application by spatula and final polishing by soft cloth

rialto stucco ottone application by spatula and final polishing by soft cloth



### THE SYSTEM

#### rialto zip

a quarz-acrilic primer to promote the adhesion of the plaster, average coverage 6-8 sqm/l (65-86 sqf/l), one coat application.

Available in 4l and 14l containers.

#### rialto evolution

an acrylic plaster basecoat to create the spatula look and the perfect substrate for the final application, average coverage 0.7-0.9 Kg/sqm (1.28-1.68 lb/sq.yd) three coats application.

Available in 10 kg containers.

Metallic stucco, average coverage 15-20 gr/sqm (0.3-0.6 oz/sq.yd).

Available in 375 gr tints and in the following colours:

rialto stucco oro (gold)
rialto stucco argento (silver)
rialto stucco bronzo (bronze)
rialto stucco ottone (brass)

Each of these premium metallic finishes is based on parafin, metallic particles, and rheology agrents to ensure ease of application.

For further information regarding the products mentioned in the text, see the following technical data sheets.

rialto zip

rialto evolution

rialto evolution rialto stucco oro/argento/bronzo/ottone

